

SEPTEMBER 2015

ANALYSIS OF THE ECONOMIC IMPACT & RETURN ON INVESTMENT OF EDUCATION

Harrisburg Area Community
College (HACC) creates value
in many ways. The college plays
a key role in helping students
increase their employability
and achieve their individual
potential. It provides students
with the skills they need to
have a fulfilling and prosperous
career. Further, it supplies an
environment for students to
meet new people, increase their
self-confidence, and promote
their overall health and wellbeing.

The value of HACC influences both the lives of students and also the regional economy. The college serves a range of industries in its region and supports local businesses, and society as a whole in Pennsylvania benefits from an expanded economy and improved quality of life. The benefits created by HACC even extend to the state and local government through increased tax revenues and public sector savings.

The purpose of this study is to investigate the economic impacts created by HACC on the business community and the benefits that the college generates in return for the investments made by its key stakeholder groups—students, society, and taxpayers. .


The following two analyses are presented:

- · REGIONAL ECONOMIC IMPACT ANALYSIS
- · INVESTMENT ANALYSIS

All results reflect student and financial data for Fiscal Year (FY) 2013-14. Impacts on the business community are reported under the economic impact analysis, and the return on investment to students, society, and taxpayers are reported under the investment analysis. Both analyses are described more fully in the following sections.

ECONOMIC IMPACT ANALYSIS

HACC promotes economic growth in its regional economy in a variety of ways. The college is an employer and buyer of goods and services, and the living expenses of students from outside of the HACC region benefit local businesses. In addition, HACC is a primary source of education to regional residents and a supplier of trained workers to the area's industries.



HACC serves a region of ten counties in Pennsylvania: Cumberland, Dauphin, Perry, Juniata, Adams, Franklin, Lancaster, Lebanon, Schuylkill, and York. The regional economic impact analysis examines the impact of HACC on the local business community through increased consumer spending and enhanced business productivity. Results are measured in terms of added income and are organized according to the following impacts:

- 1. Impact of college operations;
- 2. Impact of the spending of students who relocated to the region, and;
- 3. Impact of the increased productivity of alumni that were employed in the regional workforce during the analysis year.

OPERATIONS SPENDING IMPACT

HACC is an important employer in the HACC region. In FY 2013-14, the college employed 2,564 full-time and part-time faculty and staff. Of these, 91% lived in the HACC region. Total payroll at HACC was \$99.8 million, much of which was spent in the region for groceries, rent, dining out, clothing, and other household expenses.

HACC is itself a large-scale buyer of goods and services. In FY 2013-14 the college spent \$79.2 million to cover its expenses for facilities, professional services, and supplies.

The total income that HACC created during the analysis year as a result of its day-to-day operations was \$121.5 million. This figure represents the college's payroll, the multiplier effects generated by the spending of the college and its employees, and a downward adjustment to account for funding that the college received from local sources.

JOB EQUIVALENTS BASED ON INCOME

Job equivalents represent full- and part-time jobs that would not have occurred in the region without the college. They are calculated by jobs to sales ratios specific to each industry. Based on the added income created by HACC, the job equivalents are as follows:

Operations spending impact = **2,811** job equivalents

Impact of student spending = **17** job equivalents

Alumni impact = **9,264** job equivalents

Overall, the added income created by HACC and its students supported **12,091** job equivalents.

TABLE 1: INCOME CREATED BY HACC IN FY 2013-14 (ADDED INCOME)

\$121.5 MILLION

Operations spending impact

\$971.7 THOUSAND

Impact of student spending

\$568.3 MILLION

Alumni impact

\$690.8 MILLION

Total impact

IMPACT OF STUDENT SPENDING

Around 3% of students attending HACC originated from outside the region in FY 2013-14. Some of these students relocated to the HACC region. These students likely would not have come to the region if the college did not exist. While attending, out-of-region students spent \$2.4 million to purchase groceries, rent accommodation, pay for transportation, and so on. A significant portion of these expenditures occurred in the region, generating \$971.7 thousand in new income in the economy during the analysis year.

ALUMNI IMPACT

HACC's biggest impact results from the education and training it provides for local residents. Since the college was established, students have studied at HACC and entered the workforce with new skills. Today, thousands of former students are employed in the HACC region.

During the analysis year, former students of HACC generated \$568.3 million in added income in the region. This figure represents the higher wages that students earned during the year, the increased output of the businesses that employed the students, and the multiplier effects that occurred as students and their employers spent money at other businesses.

TOTAL IMPACT

The overall impact of HACC on the local business community during the analysis year amounted to \$690.8 million, equal to the sum of the operations spending impact, the student spending impact, and the alumni impact. This added income was equal to approximately 0.8% of the region's Gross Regional Product.

INVESTMENT ANALYSIS

Investment analysis is the process of evaluating total costs and measuring these against total benefits to determine whether or not a proposed venture will be profitable. If benefits outweigh costs, then the investment is worthwhile. If costs outweigh benefits, then the investment will lose money and is considered unprofitable. This study considers HACC as an investment from the perspectives of students, society, and taxpayers. The backdrop for the analysis is the entire Pennsylvania economy.

STUDENT PERSPECTIVE

In 2013-14, HACC served 29,074 credit students and 14,685 non-credit students. In order to attend college, students paid for tuition, fees, books, and supplies. They also gave up money that they would have otherwise earned had they been working instead of attending college. The total investment made by HACC's students in FY 2013-14 amounted to \$303.3 million, equal to \$87 million in out-of-pocket expenses plus \$216.3 million in forgone time and money.

In return for their investment, HACC's students will receive a stream of higher future wages that will continue to grow through their working lives. As shown in Figure 1, mean income levels at the midpoint of the average-aged worker's career increase as people achieve higher levels of education. For example, the average associate's degree completer from HACC will see an increase in earnings of \$8,300 each year compared to someone with a high school diploma or equivalent. Over a working lifetime, this increase in earnings amounts to an undiscounted value of approximately \$298,800 in higher income.

FIGURE 1. ANNUAL INCOME BY EDUCATION LEVEL AT CAREER MIDPOINT IN THE HACC REGION



Source: EMSI complete employment data.


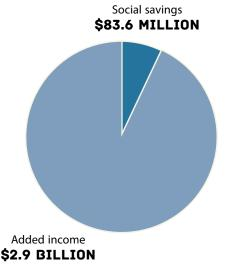


FIGURE 2. PRESENT VALUE OF ADDED INCOME AND SOCIAL SAVINGS IN PENNSYLVANIA



The present value of the higher future wages that HACC's students will receive over their working careers is \$697 million. Dividing this value by the \$303.3 million in student costs yields a benefit-cost ratio of 2.3. In other words, for every \$1 students invest in HACC in the form of out-of-pocket expenses and forgone time and money, they receive a cumulative return of \$2.30 in higher future wages. The average annual rate of return for students is 11.0%. This is an impressive return compared, for example, to the less than 1% return per annum that is generally expected from saving money in today's standard bank savings accounts.

SOCIAL PERSPECTIVE

Society as a whole within Pennsylvania benefits from the presence of HACC in two major ways. The first and largest benefit that society receives is the added income created in the state. As discussed in the previous section, students earn more because of the skills they acquire while attending HACC. Businesses also earn more because the enhanced skills of students make them more productive. Together, higher student wages and increased business output stimulate increases in income across the state, thereby raising prosperity in Pennsylvania and expanding the economic base for society as a whole.

Benefits to society also consist of the savings generated by the improved lifestyles of students. Education is statistically correlated with a variety of lifestyle changes that generate social savings across three main categories: 1) health, 2) crime, and 3) unemployment. Health savings include avoided medical costs associated with smoking, alcoholism, obesity, drug abuse, and mental disorders. Crime savings include reduced security expenditure and insurance administration, lower victim costs, and reduced criminal justice system expenditures. Unemployment savings include the reduced demand for income assistance and welfare benefits. For a list of study references to these statistical benefits, please contact the college for a copy of the main report.

Figure 2 shows the present value of the added income and social savings that will occur in Pennsylvania over the working lifetime of the 2013-14 student population at HACC. Added income amounts to a present value of \$2.9 billion due to the increased lifetime incomes of students and associated increases in business output. Social savings amount to \$83.6 million, the sum of health, crime, and unemployment savings in Pennsylvania. Total benefits to society equal \$3 billion (in present value terms).



Society invested \$419.9 million in HACC educations during the analysis year. This includes all expenditures by HACC, all student expenditures, and all student opportunity costs. For every dollar of this investment, society as a whole in Pennsylvania will receive a cumulative value of \$7.10 in benefits, equal to the \$3 billion in benefits divided by the \$419.9 million in costs. These benefits will occur for as long as HACC's 2013-14 students remain employed in the state workforce.

TAXPAYER PERSPECTIVE

From the taxpayer perspective, benefits consist primarily of the taxes that state and local government will collect from the added income created in the state. As HACC students earn more, they will make higher tax payments. Employers will also make higher tax payments as they increase their output and purchase more supplies and services. By the end of the students' working careers, state and local government will have collected a present value of \$233.1 million in added taxes.

A portion of the savings enjoyed by society also accrues to state and local taxpayers. Students are more employable, so the demand for welfare and unemployment benefits reduces. Improved health habits lower the students' demand for national health care services. Students are also less likely to commit crimes, so the demand for law enforcement services reduces (study references are available in the main report). All of these benefits will generate a present value of \$20.8 million in savings to state and local taxpayers.

Total benefits to taxpayers equal \$254 million, equal to the sum of the added taxes and public sector savings. Comparing this to the taxpayer costs of \$57.3 million—equivalent to the sum of the funding that HACC received from state and local government during the analysis year—yields a benefit-cost ratio of 4.4. This means that for every \$1 of public money invested in HACC, taxpayers receive a cumulative value of \$4.40 over the course of the students' working lives. The average annual rate of return is 15.2%, a solid investment that compares favorably with other long-term investments in both the private and public sectors.

TABLE 2. SUMMARY OF INVESTMENT ANALYSIS RESULTS

STUDENT PERSPECTIVE	
\$697,015	Benefits (thousands)
\$303,286	Costs (thousands)
\$393,729	Net present value (thousands)
2.3	Benefit-cost ratio
11.0%	Rate of return

SOCIAL PERSPECTIVE		
\$2,960,994	Benefits (thousands)	
\$419,907	Costs (thousands)	
\$2,541,087	Net present value (thousands)	
7.1	Benefit-cost ratio	
NA	Rate of return*	

TAXPAYER PERSPECTIVE	
\$253,951	Benefits (thousands)
\$57,305	Costs (thousands)
\$196,646	Net present value (thousands)
4.4	Benefit-cost ratio
15.2%	Rate of return

^{*} The rate of return is not reported for the social perspective because the beneficiaries of the investment are not necessarily the same as the original investors.

SUMMARY OF INVESTMENT ANALYSIS RESULTS

Table 2 presents the results of the investment analysis for all three of HACC's major stakeholder groups—students, society, and taxpayers. As shown, students receive great value for their educational investment. At the same time, the investment made by state and local taxpayers in the college creates a wide range of benefits to society and returns more to government budgets than it costs.



CONCLUSION



The results of this study demonstrate that HACC creates value from multiple perspectives. The college benefits local businesses by increasing consumer spending in the region and supplying a steady flow of qualified, trained workers into the workforce. It enriches the lives of students by raising their lifetime incomes and helping them achieve their individual potential. It benefits society as a whole in Pennsylvania by creating a more prosperous economy and generating a variety of savings through the improved lifestyles of students. Finally, it benefits state and local taxpayers through increased tax receipts across the state and a reduced demand for government-supported social services.

ABOUT THE STUDY

Data and assumptions used in the study are based on several sources, including the 2013-14 academic and financial reports from the college, industry and employment data from the U.S. Bureau of Labor Statistics and U.S. Census Bureau, outputs of EMSI's Social Accounting Matrix (SAM) model, and a variety of studies and surveys relating education to social behavior. The study applies a conservative methodology and follows standard practice using only the most recognized indicators of investment effectiveness and economic impact. For a full description of the data and approach used in the study, please contact the college for a copy of the technical report.

ABOUT EMSI

Economic Modeling Specialists International, a CareerBuilder company, is a leading provider of economic impact studies and labor market data to educational institutions, workforce planners, and regional developers in the U.S. and internationally. Since 2000, EMSI has completed over 1,200 economic impact studies for educational institutions in four countries. Visit www. economicmodeling.com for more information about EMSI's products and services.